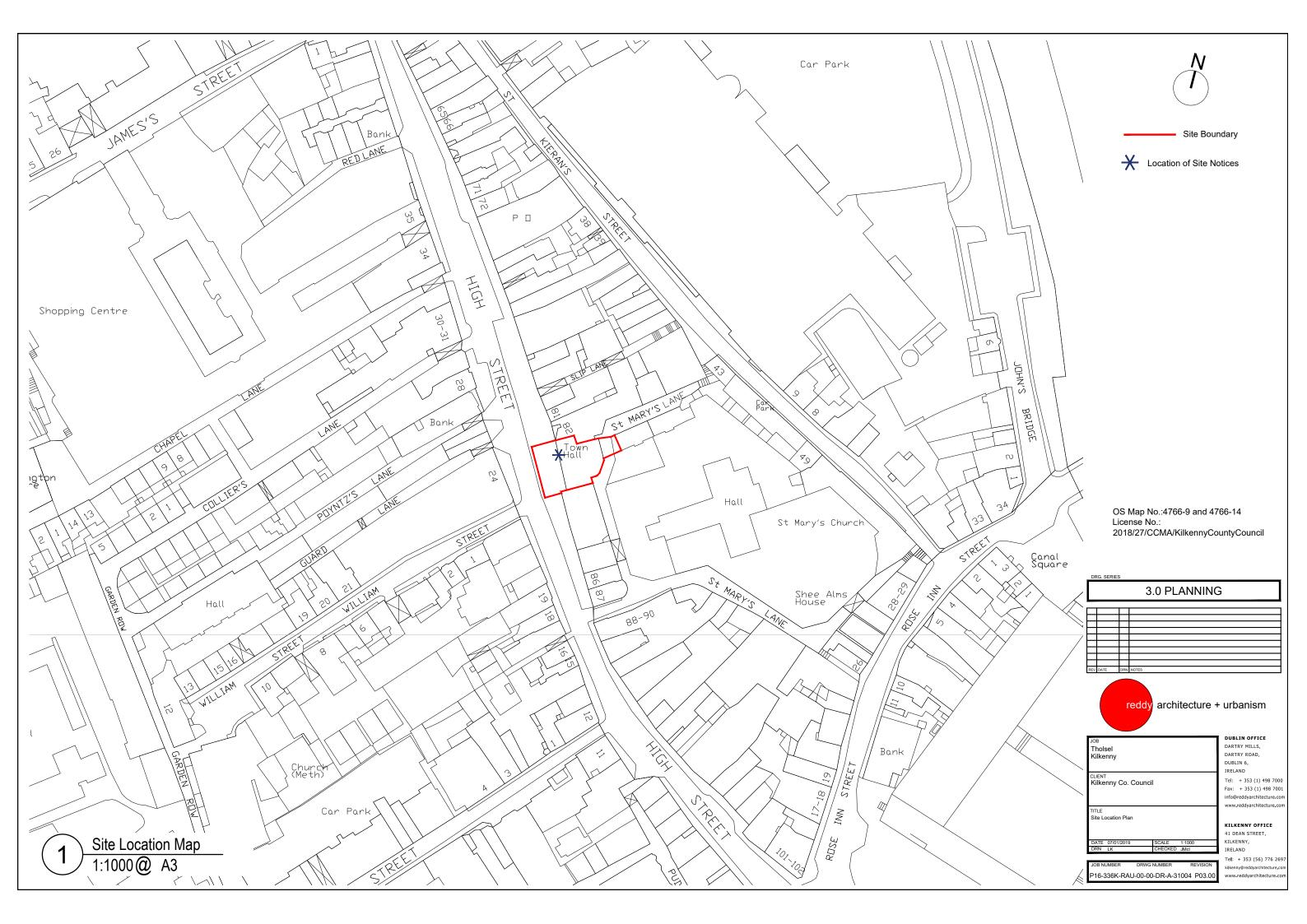
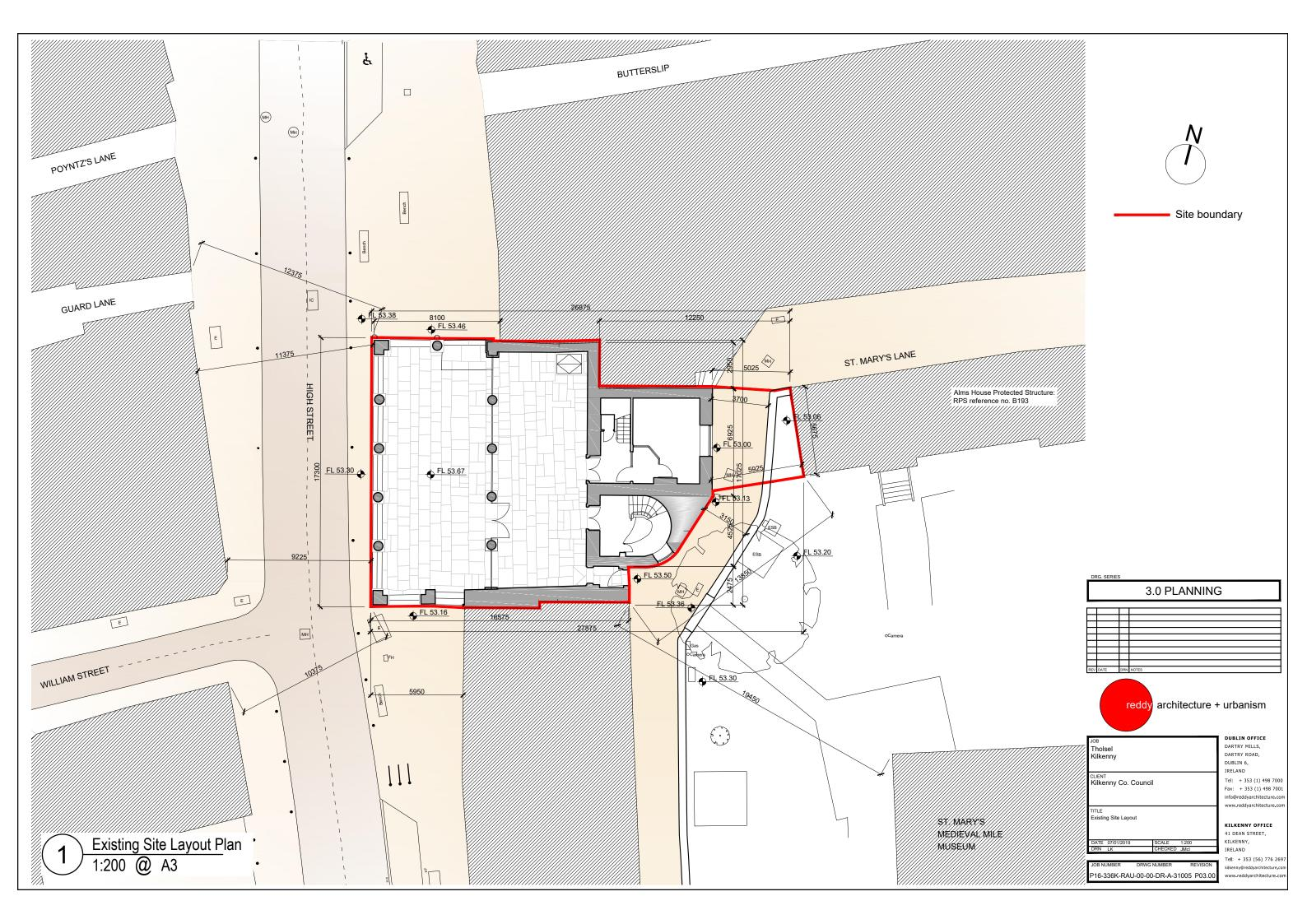
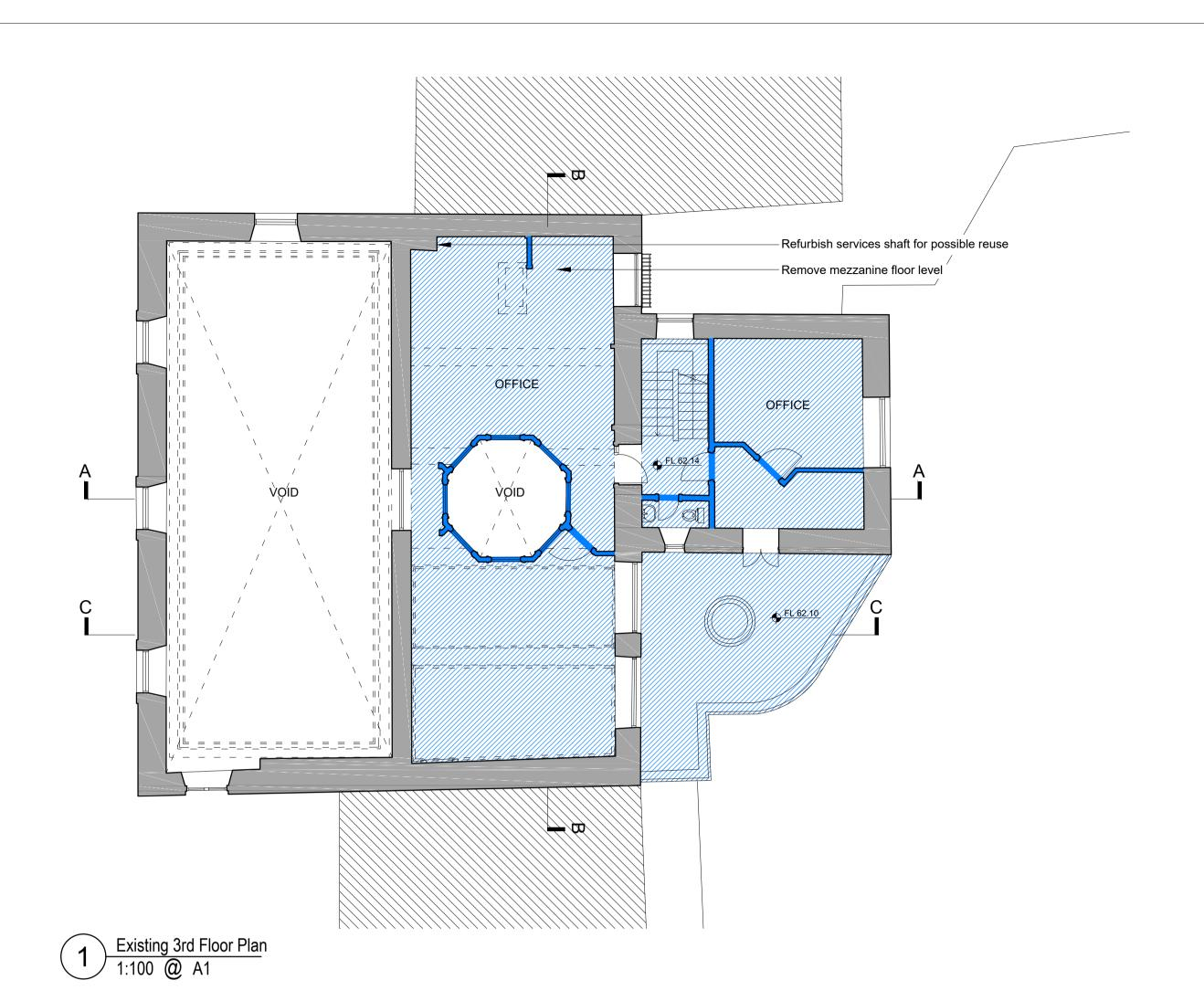
## P16-336K Tholsel: Drawings for Planning

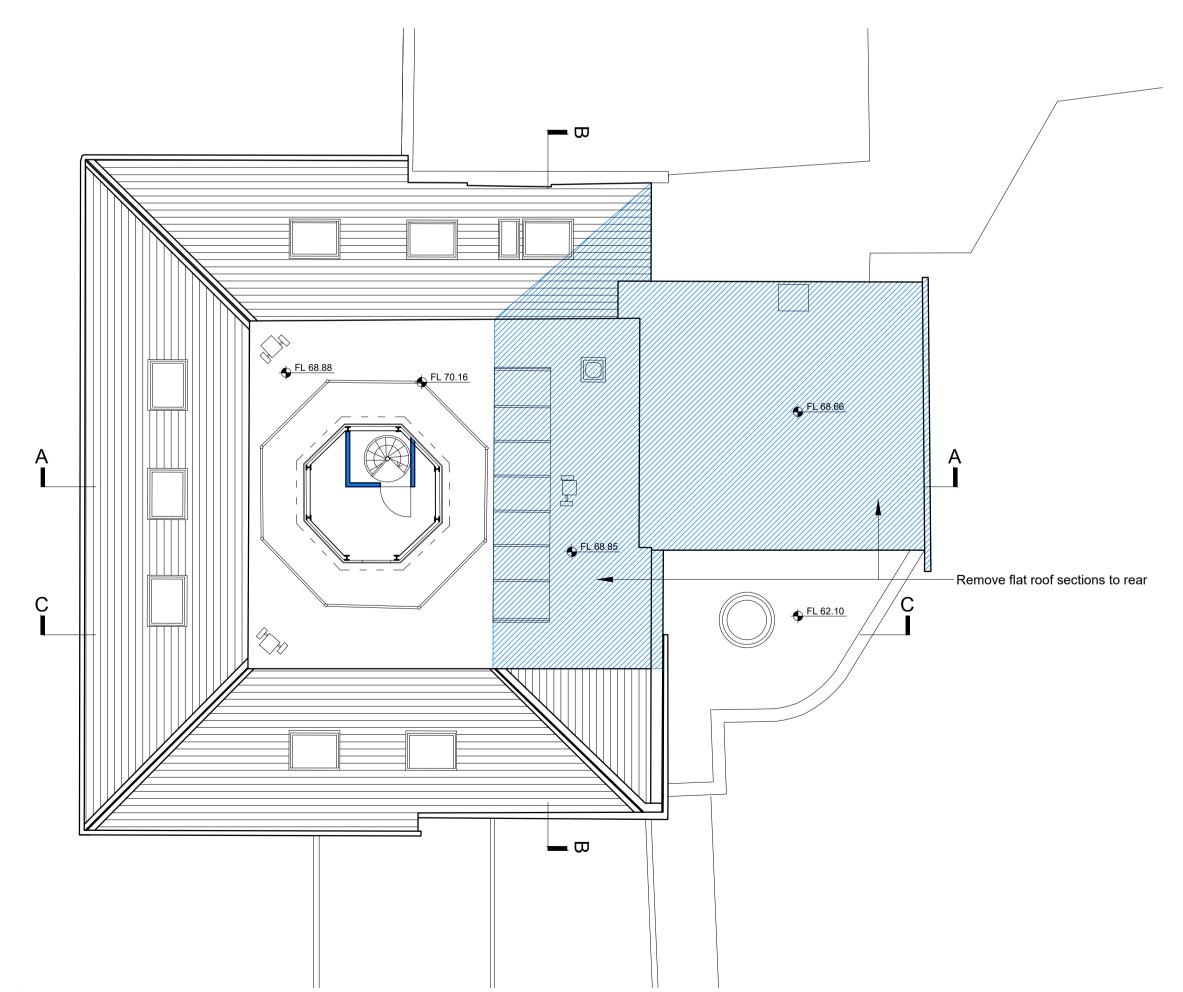
Drawing Title	Drawing content	Size	Drawing number
Site Location Plan	Site location plan 1:1000	А3	P16-336K-RAU-00-00-DR-A-31004
Existing Site Layout Plan	Existing site layout plan 1:500	А3	P16-336K-RAU-00-00-DR-A-31005
Existing Floor Plans 1	Existing Basement plan 1:100 Existing ground floor plan 1:100 Existing first floor plan 1:100 Existing second floor plan 1:100	A1	P16-336K-RAU-00-ZZ-DR-A-31003
Existing Floor Plans 2	Existing third floor plan 1:100 Existing fourth floor plan 1:100 Existing roof plan 1:100	A1	P16-336K-RAU-00-ZZ-DR-A-31004
Existing Section AA	Existing section A 1:100	A1	P16-336K-RAU-00-XX-DR-A-33005
Existing Sections BB and CC	Existing section B 1:100 Existing section C 1:100	A1	P16-336K-RAU-00-XX-DR-A-33006
Existing Elevations 1 and 2	Existing elevations 1 and 2 1:100	A1	P16-336K-RAU-00-XX-DR-A-32009
Existing Elevations 3 and 4	Existing elevations 3 and 4 1:100	A1	P16-336K-RAU-00-XX-DR-A-32010
Proposed Site Layout Plan	Proposed site layout plan 1:200	А3	P16-336K-RAU-00-XX-DR-A-31001
Proposed Floor Plans 1	Proposed basement plan 1:100 Proposed ground floor plan 1:100	A1	P16-336K-RAU-00-ZZ-DR-A-31001
Proposed Floor Plans 2	Proposed first floor plan 1:100 Proposed second floor plan 1:100	A1	P16-336K-RAU-00-ZZ-DR-A-31002
Proposed Floor Plans 3	Proposed third floor plan 1:100 Proposed fourth floor plan 1:100 Proposed roof plan 1:100	A1	P16-336K-RAU-00-ZZ-DR-A-31005
Proposed Section AA	Proposed section AA 1:100	A1	P16-336K-RAU-00-XX-DR-A-33003
Proposed Sections BB and CC	Proposed section BB 1:100 Proposed section CC 1:100	A1	P16-336K-RAU-00-XX-DR-A-33007
Proposed Elevations 1 and 2	Proposed elevations 1 and 2 1:100	A1	P16-336K-RAU-00-XX-DR-A-32005
Proposed Elevations 3 and 4	Proposed elevations 3 and 4 1:100	A1	P16-336K-RAU-00-XX-DR-A-32006

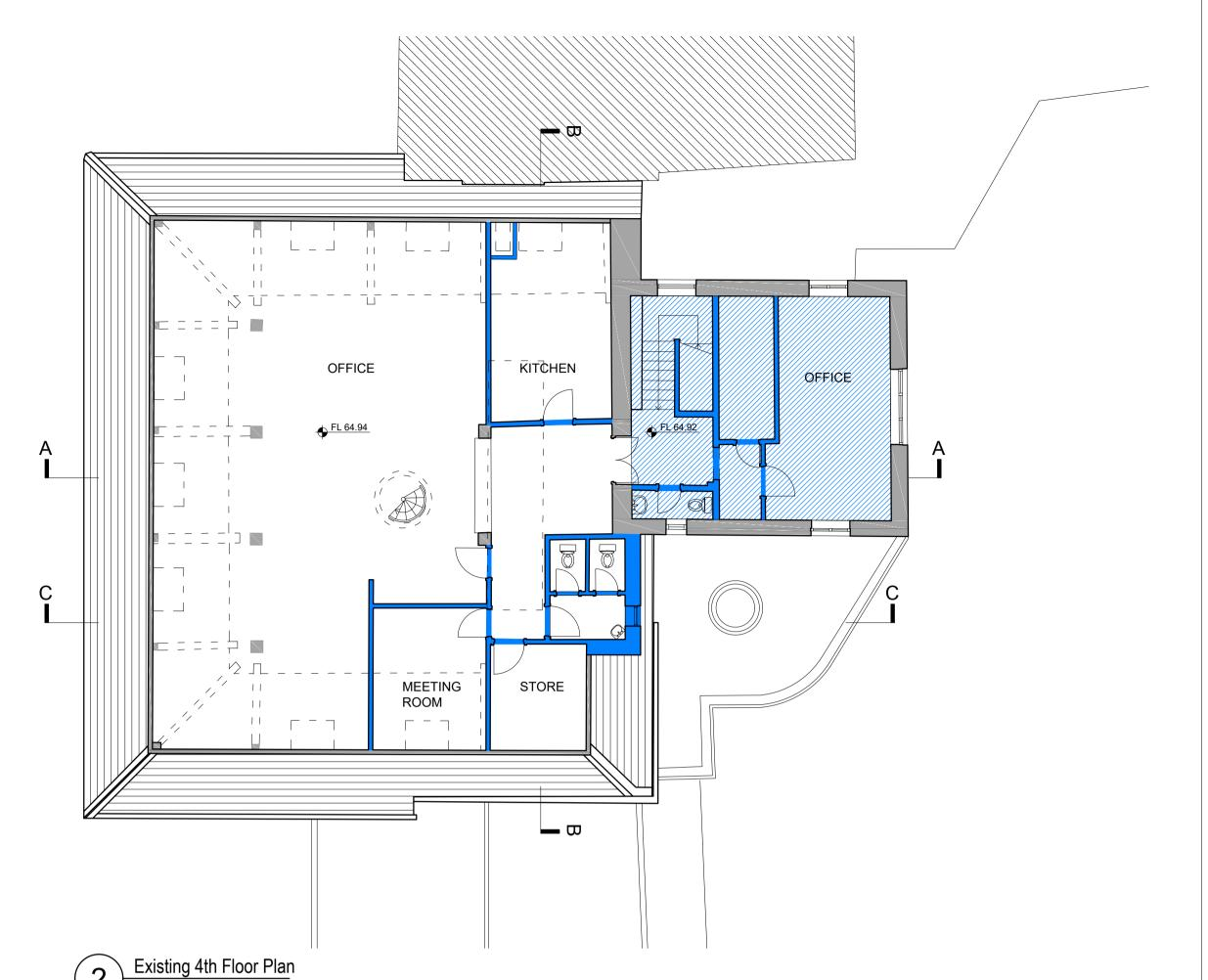




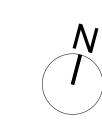








DO NOT SCALE FROM THIS DRAWING. USE FIGURED DIMENSIONS
IN ALL CASES. VERIFY DIMENSIONS ON SITE AND REPORT ANY
DISCREPANCIES TO THE ARCHITECTS IMMEDIATELY. THIS
DRAWING TO BE READ IN CONJUNCTION WITH THE ARCHITECTS
SPECIFICATION. © THIS DRAWING IS COPYRIGHT AND MAY ONLY
BE REPRODUCED WITH THE ARCHITECTS PERMISSION



Wall / floor / roof to be demolished ope to be created or widened



REV DTE DRN ISSUE



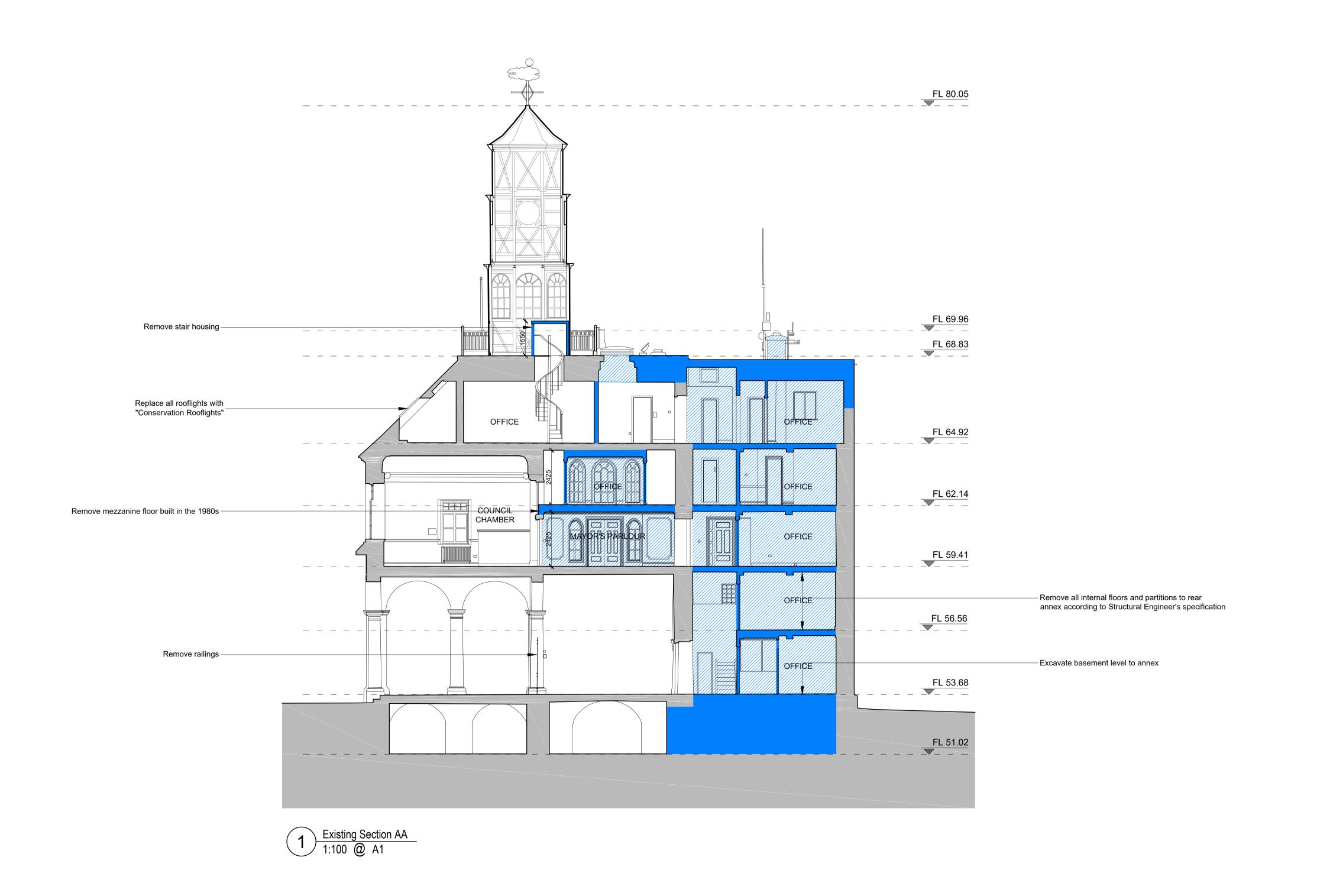
Client Details
Kilkenny Co. Council

Project Details Tholsel Kilkenny

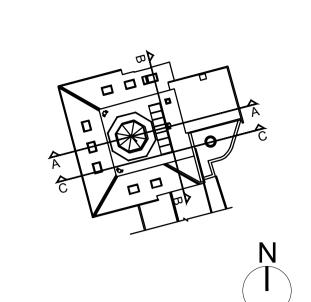
Drawing Title

Existing Floor Plans 2 Third, Fourth and Roof Plans

Job No P16-336K	Date 07/01/2019	Scale 1: 10	Scale 1: 100 @ A1	
Status Issued for Plan	ning	Drawn b	у	
Purpose Planning		Checker JMcI	d Ву	
Drawing Number		•	Revision	
P16-336K-RAU-00-ZZ-DR-A-31004			P03.00	



DO NOT SCALE FROM THIS DRAWING. USE FIGURED DIMENSIONS IN ALL CASES. VERIFY DIMENSIONS ON SITE AND REPORT ANY DISCREPANCIES TO THE ARCHITECTS IMMEDIATELY. THIS DRAWING TO BE READ IN CONJUNCTION WITH THE ARCHITECTS SPECIFICATION. © THIS DRAWING IS COPYRIGHT AND MAY ONLY BE REPRODUCED WITH THE ARCHITECTS PERMISSION



Wall / floor / roof to be demolished

Walls / doors/ stairs (in elevation) to be demolished

REV DTE DRN ISSUE



Client Details
Kilkenny Co. Council

Project Details
Tholsel

Kilkenny

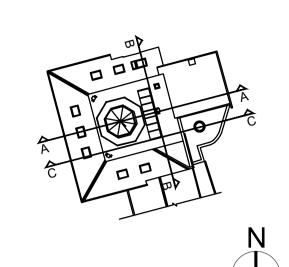
Drawing Title

Existing Section AA

Job No P16_336K	Date 07/01/2019	Scale 1: 100	@ A1	
Status Issued for Planning		Drawn by		
Purpose Planning		Checked I	Ву	
Drawing Number			Revision	
P16-336K-RAU-00-2	XX-DR-A-33005		P03.00	



DO NOT SCALE FROM THIS DRAWING. USE FIGURED DIMENSIONS IN ALL CASES. VERIFY DIMENSIONS ON SITE AND REPORT ANY DISCREPANCIES TO THE ARCHITECTS IMMEDIATELY. THIS DRAWING TO BE READ IN CONJUNCTION WITH THE ARCHITECTS SPECIFICATION. © THIS DRAWING IS COPYRIGHT AND MAY ONLY BE REPRODUCED WITH THE ARCHITECTS PERMISSION



Wall / floor / roof to be demolished

Walls / doors/ stairs (in elevation) to be demolished

REV DTE DRN ISSUE



Client Details
Kilkenny Co. Council


Project Details Tholsel Kilkenny

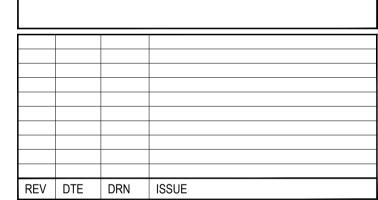
Existing Sections BB and CC

Job No P16\_336K Date 07/01/2019 Scale 1: 100 @ A1 Drawn by Issued for Planning Checked By JMcI Planning Revision Drawing Number

P16-336K-RAU-00-XX-DR-A-33006

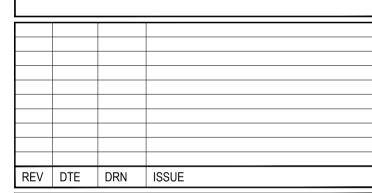
A1 Landscape



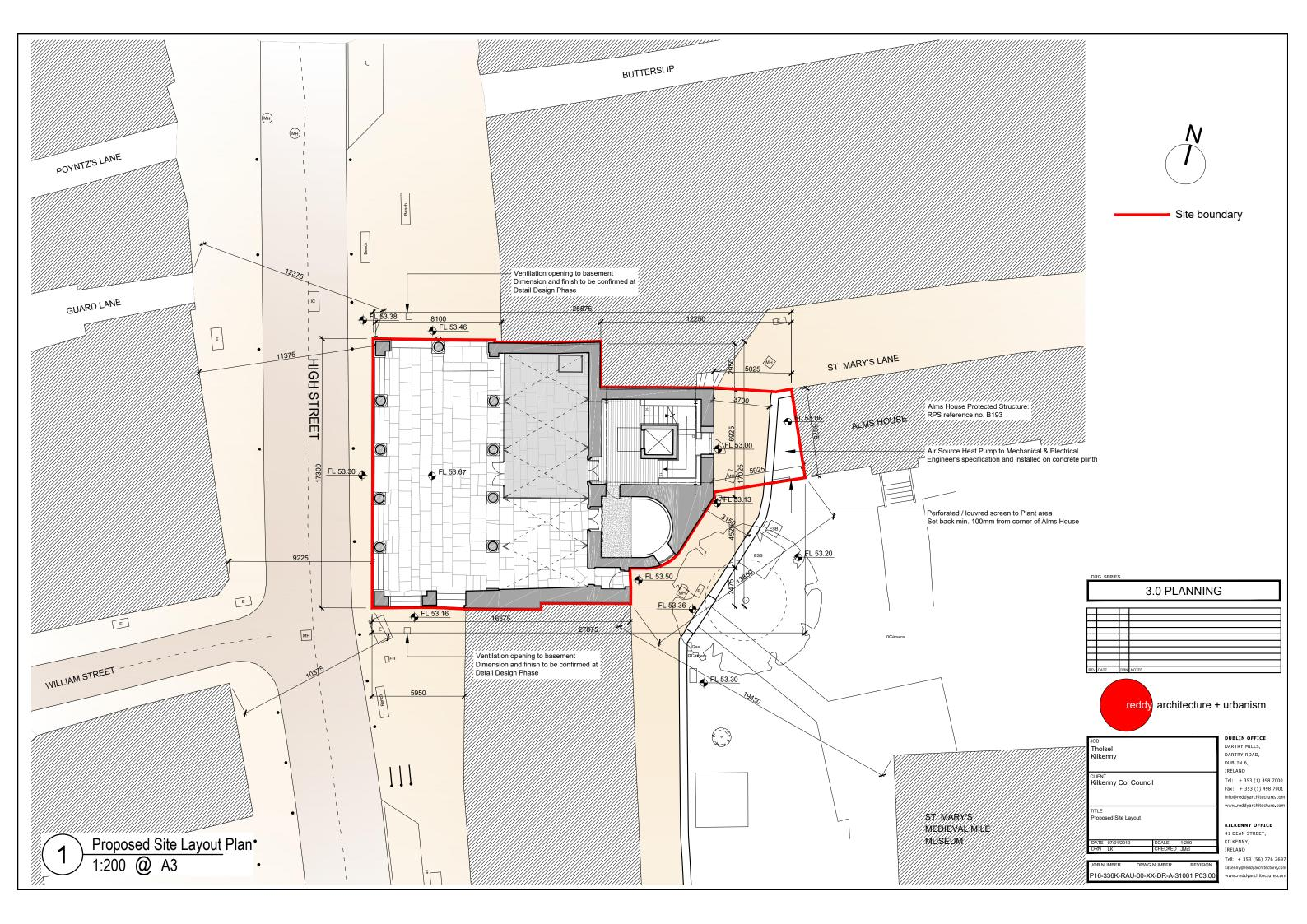


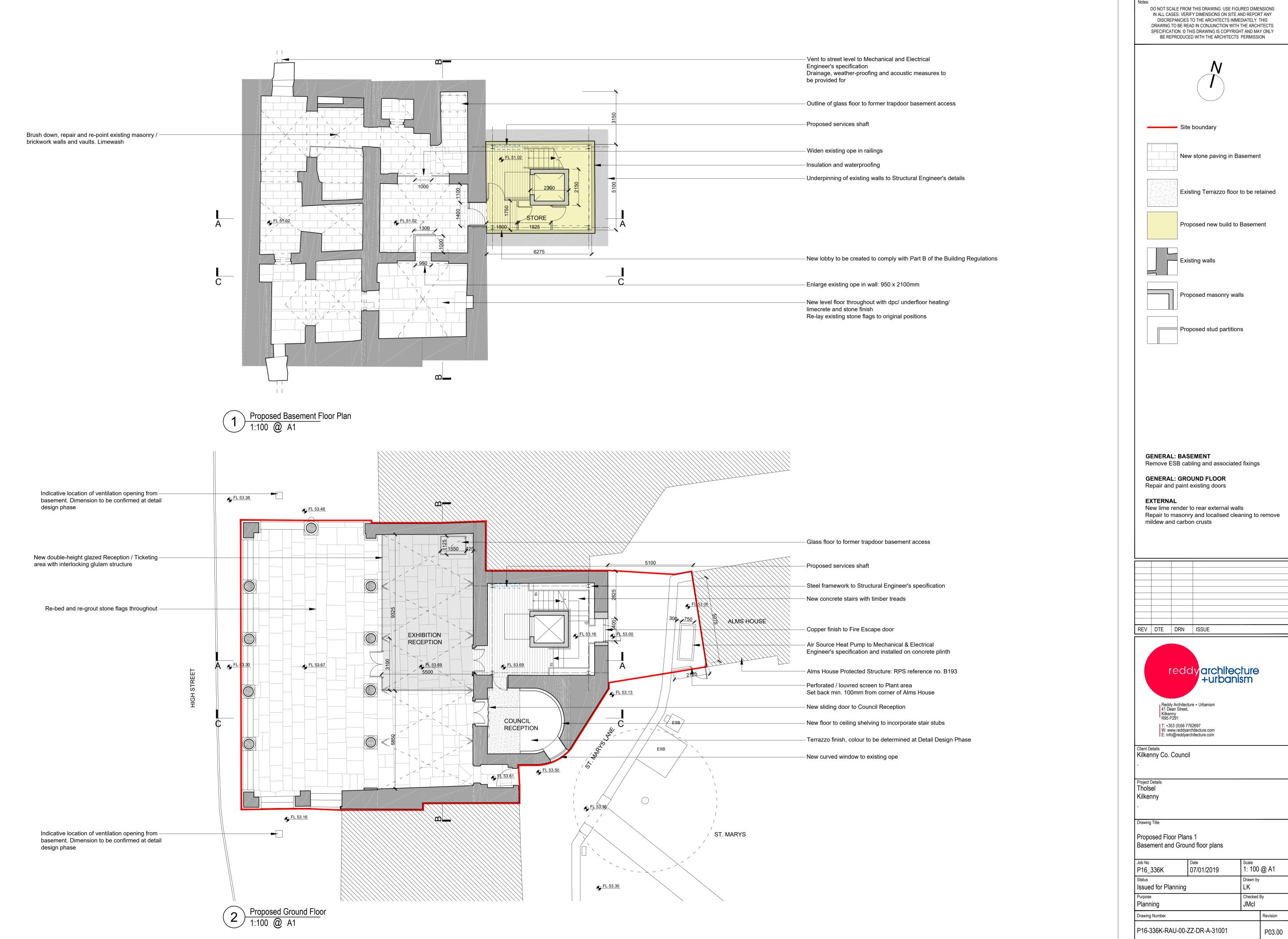
	Job No P16_336K	Date 07/01/2019	Scale 1: 100	@ A1
	Status Issued for Planning		Drawn by	
	Purpose Planning		Checked I	Ву
	Drawing Number			Revision
	P16-336K-RAU-00-2	XX-DR-A-32009		P03.00





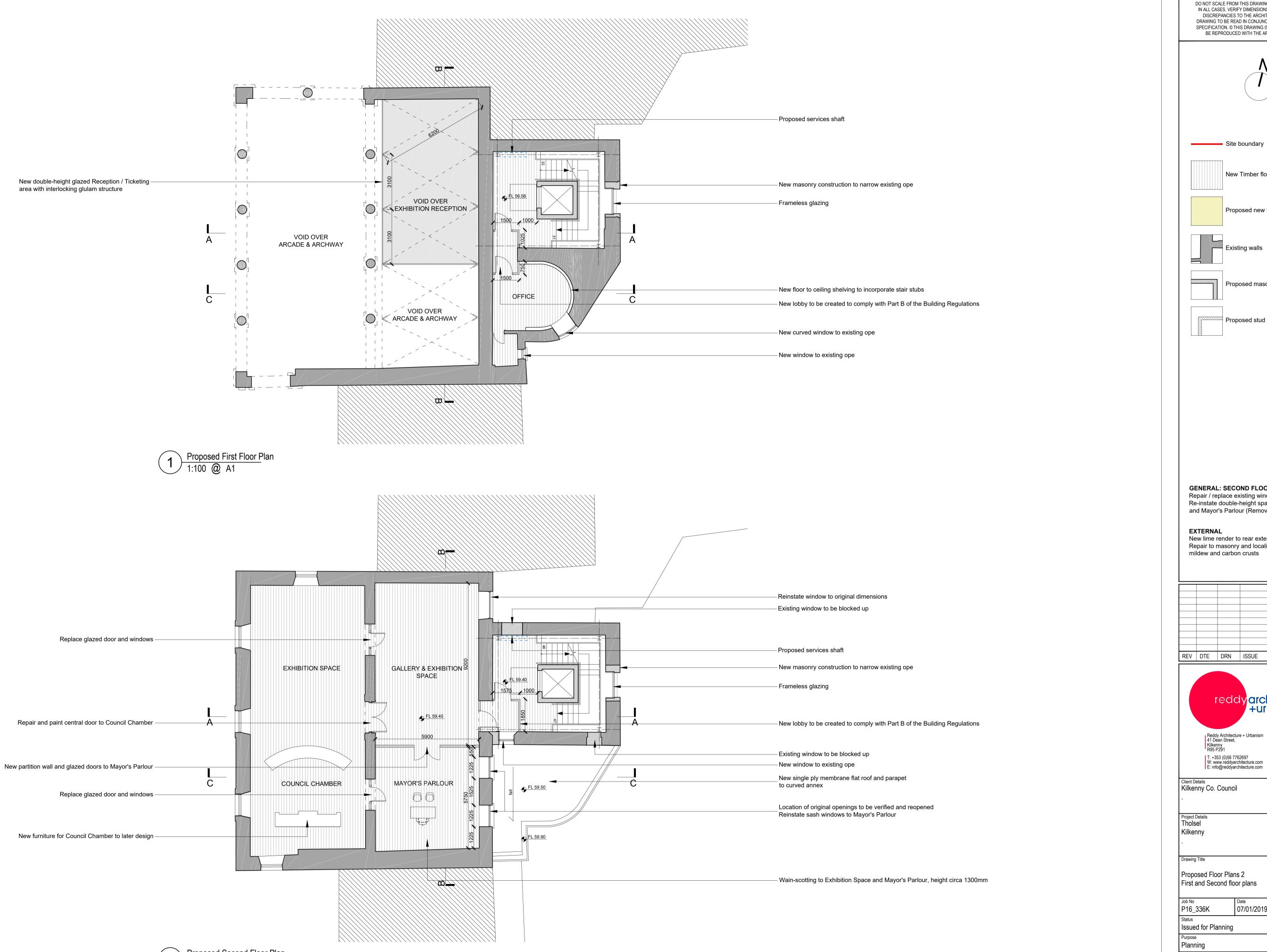
Job No P16_336K	Date 07/01/2019	Scale 1: 100	@ A1	
Status Issued for Planni	ng	Drawn by LK		
Purpose Planning		Checked JMcI	Ву	
Drawing Number		•	Revision	
P16-336K-RAU-0	00-XX-DR-A-32010		P03.00	





00

A1 Landscape



DO NOT SCALE FROM THIS DRAWING. USE FIGURED DIMENSIONS IN ALL CASES. VERIFY DIMENSIONS ON SITE AND REPORT ANY DISCREPANCIES TO THE ARCHITECTS IMMEDIATELY. THIS DRAWING TO BE READ IN CONJUNCTION WITH THE ARCHITECTS SPECIFICATION. © THIS DRAWING IS COPYRIGHT AND MAY ONLY BE REPRODUCED WITH THE ARCHITECTS PERMISSION Site boundary

Proposed new build to Basement

New Timber floor

Existing walls

Proposed masonry walls

Proposed stud partitions

GENERAL: SECOND FLOOR

Repair / replace existing windows to High Street Re-instate double-height space to Exhibition Space and Mayor's Parlour (Removal of mezzanine level)

**EXTERNAL** 

New lime render to rear external walls Repair to masonry and localised cleaning to remove mildew and carbon crusts

REV DTE DRN ISSUE

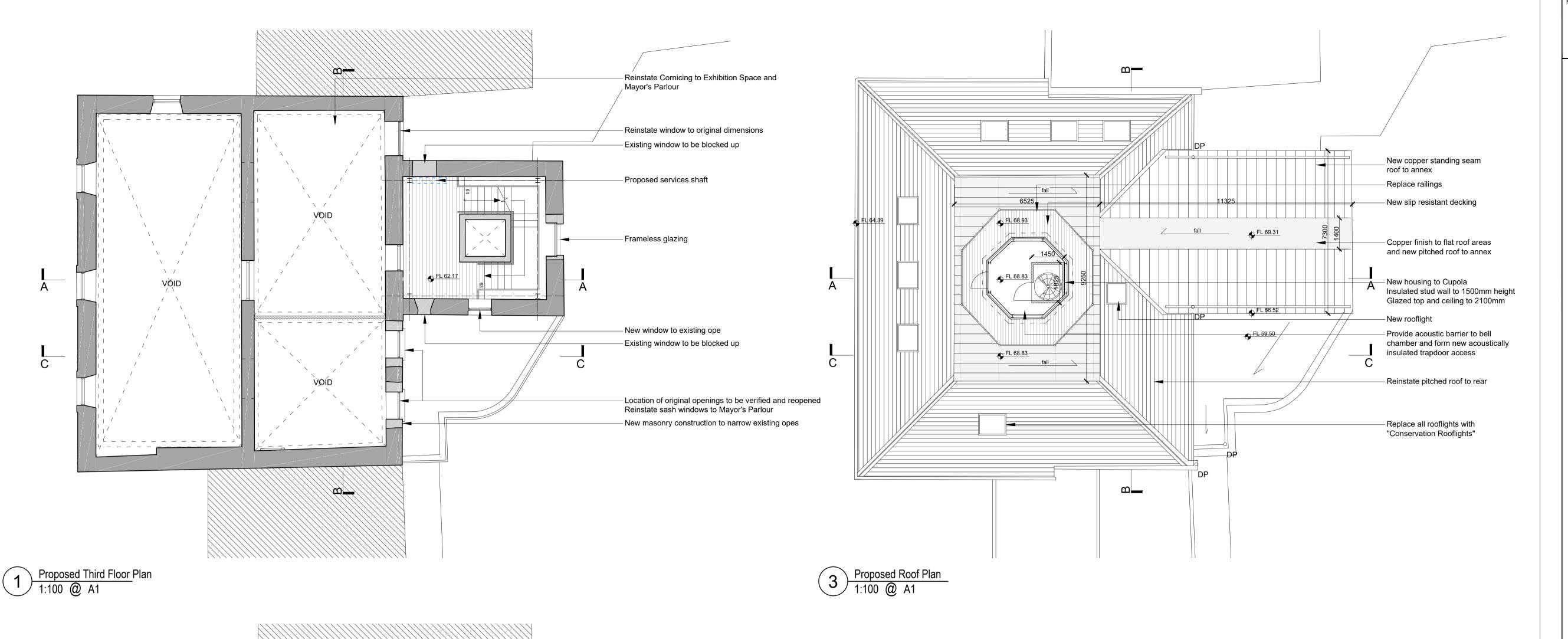


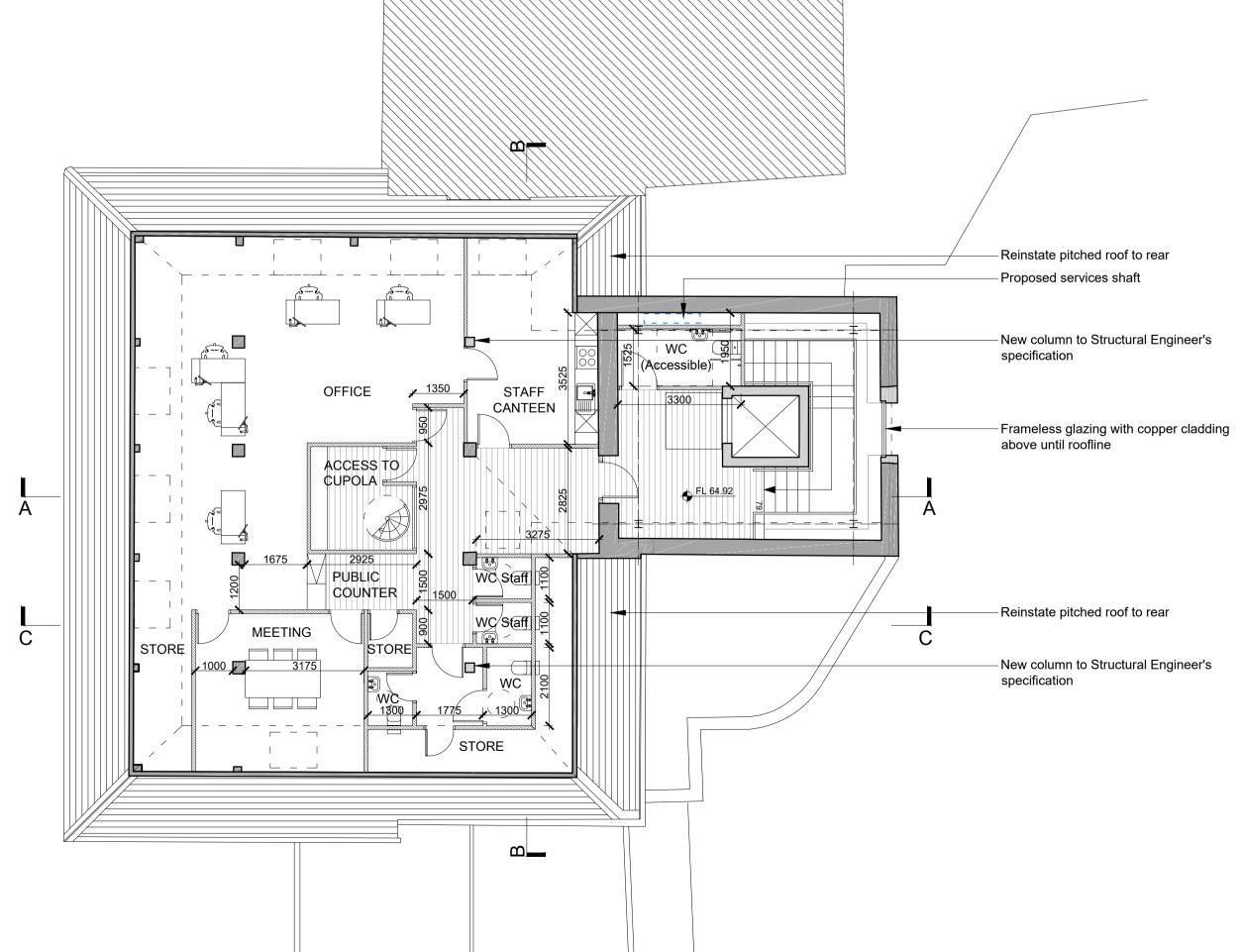
Client Details
Kilkenny Co. Council

Proposed Floor Plans 2 First and Second floor plans

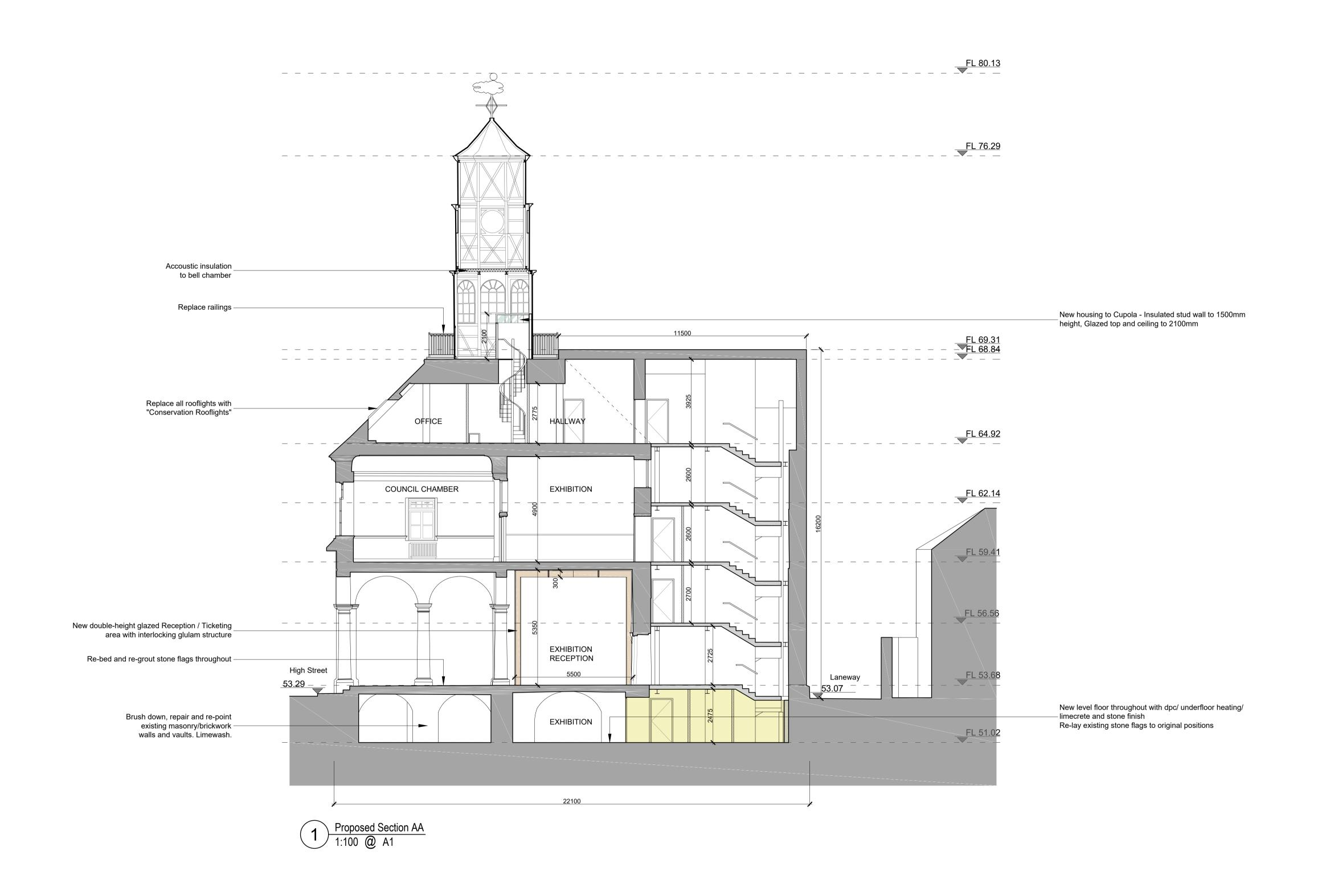
Scale 1: 100 @ A1 07/01/2019 Issued for Planning Checked By Drawing Number Revision

P16-336K-RAU-00-ZZ-DR-A-31002

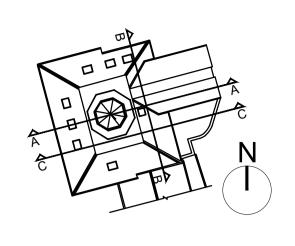




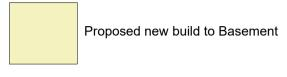
DO NOT SCALE FROM THIS DRAWING. USE FIGURED DIMENSIONS IN ALL CASES. VERIFY DIMENSIONS ON SITE AND REPORT ANY DISCREPANCIES TO THE ARCHITECTS IMMEDIATELY. THIS DRAWING TO BE READ IN CONJUNCTION WITH THE ARCHITECTS SPECIFICATION. © THIS DRAWING IS COPYRIGHT AND MAY ONLY BE REPRODUCED WITH THE ARCHITECTS PERMISSION Site boundary New Timber floor Proposed new build to Basement Proposed masonry walls Proposed stud partitions **GENERAL: FOURTH FLOOR** Timber floor finish to public area Tiled floor finish to Kitchen and sanitary facilities Replace carpet tiles in Office and Meeting rooms Replace all Rooflights with "Conservation Rooflights" **EXTERNAL AND ROOF** New lime render to rear external walls Repair roof - replace tiles where required Replace gutters to rear REV DTE DRN ISSUE reddy architecture +urbanism Reddy Architecture + Urbanism 41 Dean Street, T: +353 (0)56 7762697 W: www.reddyarchitecture.com E: info@reddyarchitecture.com Client Details
Kilkenny Co. Council Project Details Tholsel Kilkenny Proposed Floor Plans 3 Third and Fourth floor and Roof plans Scale 1: 100 @ A1 07/01/2019 P16 336K Drawn by Issued for Planning Checked By Planning Revision Drawing Number P16-336K-RAU-00-ZZ-DR-A-31005 P03.00 A1 Landscape



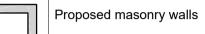
DO NOT SCALE FROM THIS DRAWING. USE FIGURED DIMENSIONS
IN ALL CASES. VERIFY DIMENSIONS ON SITE AND REPORT ANY
DISCREPANCIES TO THE ARCHITECTS IMMEDIATELY. THIS
DRAWING TO BE READ IN CONJUNCTION WITH THE ARCHITECTS
SPECIFICATION. © THIS DRAWING IS COPYRIGHT AND MAY ONLY
BE REPRODUCED WITH THE ARCHITECTS PERMISSION

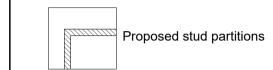


PROPOSED









## GENERAL: SECOND FLOOR

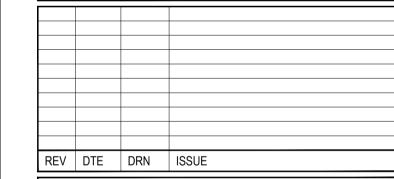
Repair / replace existing windows to High Street
Re-instate double-height space to Exhibition Space
and Mayor's Parlour (Removal of mezzanine level)

## EXTERNAL

EXTERNAL

New lime render to rear external walls

Repair to masonry and localised cleaning to remove
mildew and carbon crusts





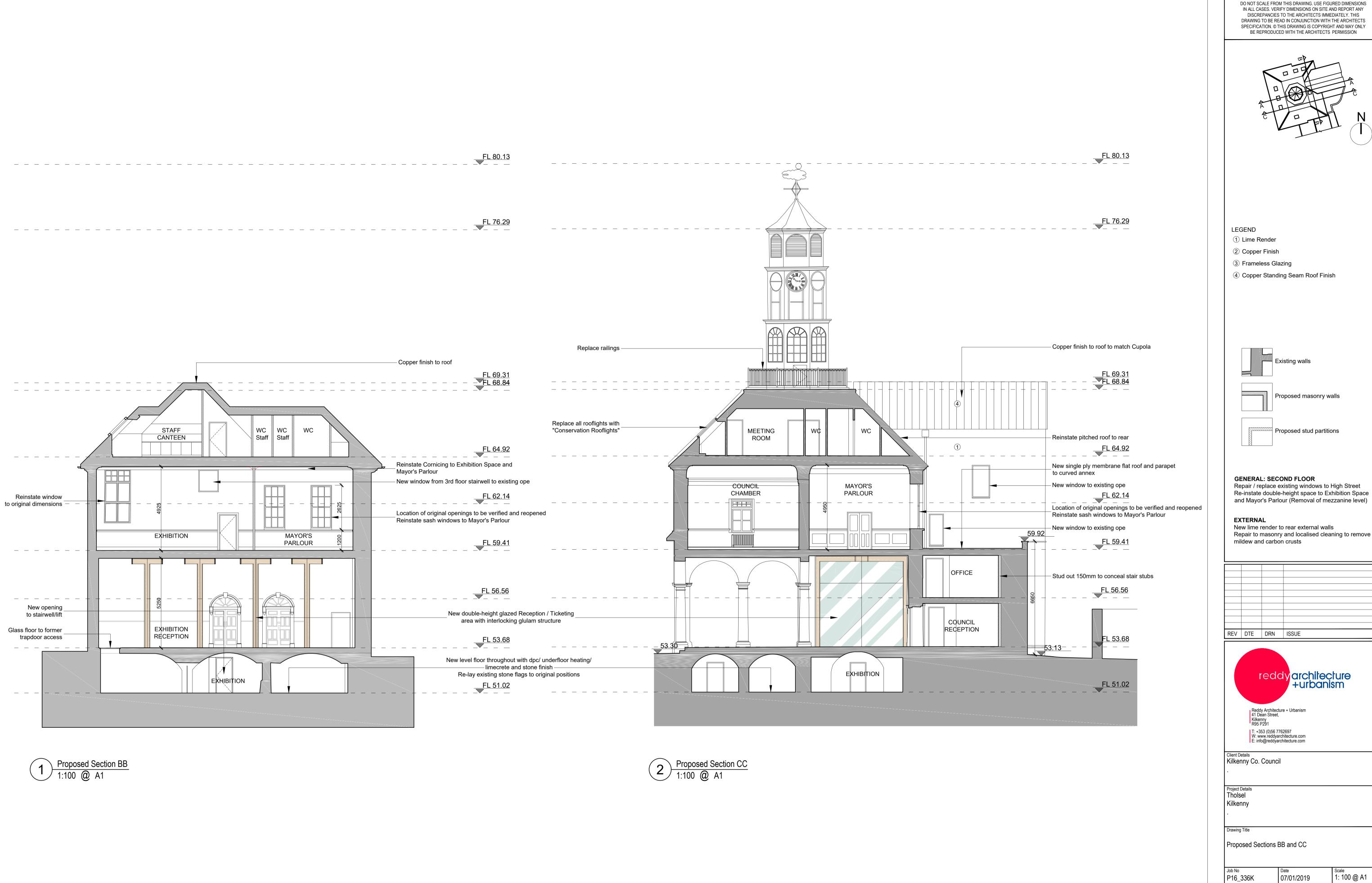
Client Details
Kilkenny Co. Council

Project Details
Tholsel
Kilkenny

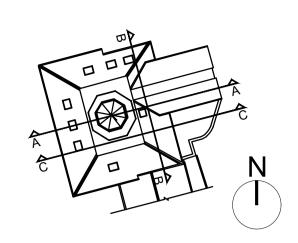
Drawing Title

Proposed Section A-A

P16-336K-RAU-00-XX-DR-A-33003



DO NOT SCALE FROM THIS DRAWING. USE FIGURED DIMENSIONS IN ALL CASES. VERIFY DIMENSIONS ON SITE AND REPORT ANY DISCREPANCIES TO THE ARCHITECTS IMMEDIATELY. THIS DRAWING TO BE READ IN CONJUNCTION WITH THE ARCHITECTS




4 Copper Standing Seam Roof Finish

Proposed stud partitions

Repair / replace existing windows to High Street

New lime render to rear external walls Repair to masonry and localised cleaning to remove



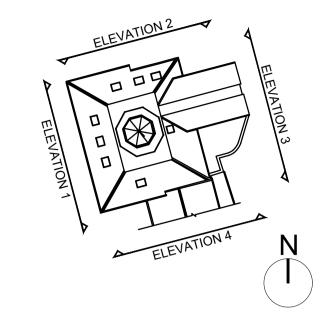



Scale 1: 100 @ A1 P16\_336K Issued for Planning Checked By JMcI Planning Revision Drawing Number

P16-336K-RAU-00-XX-DR-A-33007

A1 Landscape

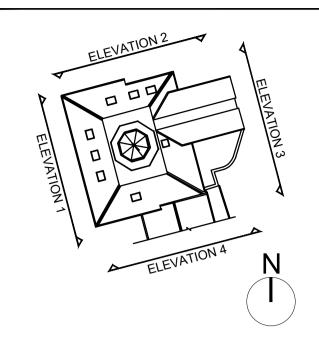








DO NOT SCALE FROM THIS DRAWING. USE FIGURED DIMENSIONS IN ALL CASES. VERIFY DIMENSIONS ON SITE AND REPORT ANY



A1 Landscape